SURFACE MOUNT SCHOTTKY BARRIER RECTIFIER

Reverse Voltage - 20 to 100 V Forward Current - 1 A

Features

- The plastic package carries Underwriters Laboratory Flammability Classification 94V-0
- For surface mounted applications
- Metal silicon junction, majority carrier conduction
- · Low power loss, high efficiency
- Built in strain relief, ideal for automated placement
- High forward surge current capability

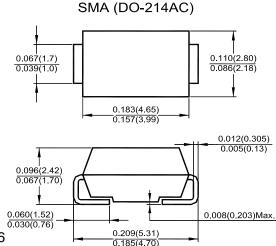
Mechanical Data

• Case: SMA (DO-214AC) molded plastic body

• Terminals: leads solderable per MIL-STD-750, Method 2026

• Polarity: Color band denotes cathode end

• Mounting Position: Any



Dimensions in inches and (millimeters)

Maximum Ratings and Electrical Characteristics

Ratings at 25 °C ambient temperature unless otherwise specified. Single phase, half-wave, 60 Hz, resistive or inductive load, for capacitive load current derate by 20%.

Parameter	Symbols	SK12	SK13	SK14	SK15	SK16	SK18	SK110	Units
Maximum Repetitive Peak Reverse Voltage	V_{RRM}	20	30	40	50	60	80	100	V
Maximum RMS Voltage	V_{RMS}	14	21	28	35	42	56	70	V
Maximum DC Blocking Voltage	V_{DC}	20	30	40	50	60	80	100	V
Maximum Average Forward Rectified Current	I _{F(AV)}	1							Α
Peak Forward Surge Current 8.3 ms Single Half Sine-Wave Superimposed on Rated Load (JEDEC Method)	I _{FSM}	40							Α
Maximum Instantaneous Forward Voltage at 1 A	V _F	0.55			0.	0.75 0.		85	V
Maximum DC Reverse Current $T_A = 25$ °C at Rated DC Blocking Voltage $T_A = 100$ °C	I _R	0.5 20							mA
Typical Junction Capacitance 1)	CJ	110 90					pF		
Typical Thermal Resistance 2)	$R_{\theta JA}$	88							°C/W
Operating Junction Temperature Range	TJ	- 65 to + 125 - 65 to + 150						°С	
Storage Temperature Range	T _{STG}	- 65 to + 150							°С

¹⁾ Measured at 1 MHz and applied reverse voltage of 4 V D.C.







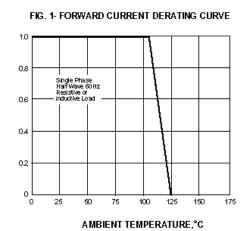


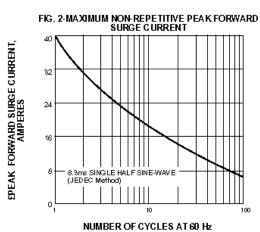
(Subsidiary of Sino-Tech International Holdings Limited, a company listed on the Hong Kong Stock Exchange, Stock Code: 724)

SEMTECH ELECTRONICS LTD.

 $^{^{2)}}$ P.C.B. mounted with 0.2 X 0.2 (5 X 5 mm) copper pad areas.









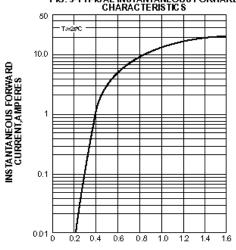
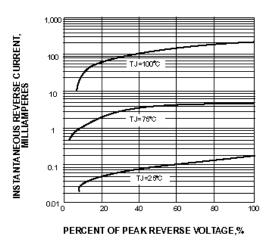


FIG. 4-TYPICAL REVERSE CHARACTERISTICS



INSTANTANEOUS FORWARD VOLEAGE, VOLTS

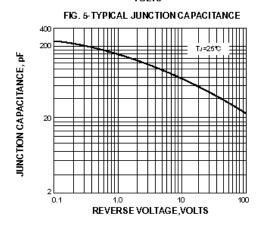
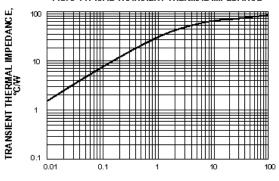


FIG. 6-TYPICAL TRANSIENT THERMAL IMPEDANCE



t, PULSE DURATION, sec.



SEMTECH ELECTRONICS LTD.

(Subsidiary of Sino-Tech International Holdings Limited, a company listed on the Hong Kong Stock Exchange, Stock Code: 724)







Dated: 14/04/2008