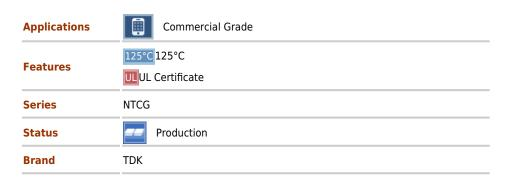
## NTCG203SH223JT1

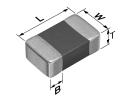












| Size                          |                |
|-------------------------------|----------------|
| Length(L)                     | 2.00mm ±0.20mm |
| Width(W)                      | 1.25mm ±0.20mm |
| Thickness(T)                  | 0.70mm ±0.20mm |
| Terminal Width(B)             | 0.20mm Min.    |
| Recommended Land Pattern (PA) | 1.05mm ±0.15mm |
| Recommended Land Pattern (PB) | 0.80mm ±0.10mm |
| Recommended Land Pattern (PC) | 1.05mm ±0.15mm |

| Electrical Characteristics             |                |
|--|----------------|
| Resistance [at 25°C]                   | 22kΩ           |
| Resistance Tolerance                   | ±5%            |
| B value (Typ.) [25/50°C]               | 3782K          |
| B value (Typ.) [25/85°C]               | 3850K          |
| B value (Typ.) [25/100°C]              | 3874K          |
| B value Tolerance                      | ±3%            |
| Max. Electric Power [at 25°C]          | 200mW          |
| Permissive Operating Current [at 25°C] | 300μΑ          |
| Thermal Dissipation Constant [at 25°C] | 2mW/°C   2mW/K |

| Other                      |                                    |
|----------------------------|------------------------------------|
| Max. Operating Temperature | 125°C                              |
| Soldering Method           | Reflow                             |
| UL File No.                | E250289                            |
| AEC-Q200                   | No                                 |
| Packing                    | Punched (Paper)Taping [180mm Reel] |
| Package Quantity           | 2000pcs                            |
| Weight                     | 0.0072g                            |

<sup>!</sup> Images are for reference only and show exemplary products.

<sup>!</sup> This PDF document was created based on the data listed on the TDK Corporation website.

<sup>!</sup> All specifications are subject to change without notice.

## NTCG203SH223JT1

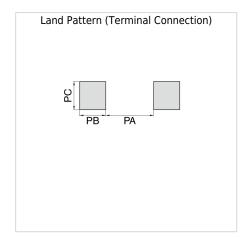








## **Associated Images**



<sup>!</sup> Images are for reference only and show exemplary products. ! This PDF document was created based on the data listed on the TDK Corporation website.

<sup>!</sup> All specifications are subject to change without notice.