

### Chip NTC Thermistors (Protection Device)

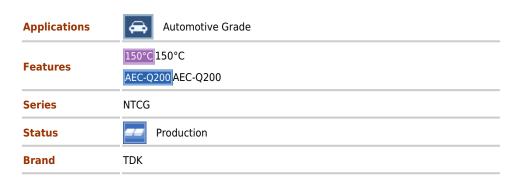
## NTCG203NH103JT1S














Size	
Length(L)	2.00mm ±0.20mm
Width(W)	1.25mm ±0.20mm
Thickness(T)	0.70mm ±0.20mm
Terminal Width(B)	0.20mm Min.
Recommended Land Pattern (PA)	1.05mm ±0.15mm
Recommended Land Pattern (PB)	0.80mm ±0.10mm
Recommended Land Pattern (PC)	1.05mm ±0.15mm

Electrical Characteristics	
Resistance [at 25°C]	10kΩ
Resistance Tolerance	±5%
B value (Typ.) [25/50°C]	3590K
B value (Typ.) [25/85°C]	3650K
B value (Typ.) [25/100°C]	3670K
B value Tolerance	±3%
Max. Electric Power [at 25°C]	200mW
Permissive Operating Current [at 25°C]	440μΑ
Thermal Dissipation Constant [at 25°C]	2mW/°C   2mW/K

Other	
Max. Operating Temperature	150°C
Soldering Method	Reflow
UL File No.	E250289
AEC-Q200	Yes
Packing	Punched (Paper)Taping [180mm Reel]
Package Quantity	2000pcs
Weight	0.0072g

<sup>!</sup> Images are for reference only and show exemplary products.

<sup>!</sup> This PDF document was created based on the data listed on the TDK Corporation website.

<sup>!</sup> All specifications are subject to change without notice.

## Chip NTC Thermistors (Protection Device)

## NTCG203NH103JT1S

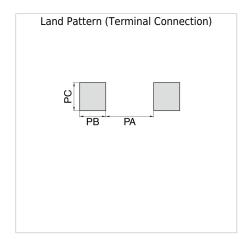








# **Associated Images**



<sup>!</sup> Images are for reference only and show exemplary products. ! This PDF document was created based on the data listed on the TDK Corporation website.

<sup>!</sup> All specifications are subject to change without notice.