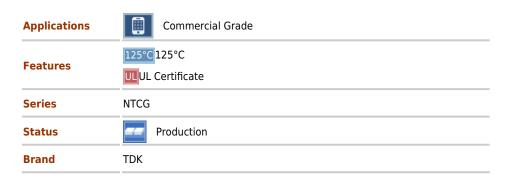
NTCG203BH152JT1














Size		
Length(L)	2.00mm ±0.20mm	
Width(W)	1.25mm ±0.20mm	
Thickness(T)	0.70mm ±0.20mm	
Terminal Width(B)	0.20mm Min.	
Recommended Land Pattern (PA)	1.05mm ±0.15mm	
Recommended Land Pattern (PB)	0.80mm ±0.10mm	
Recommended Land Pattern (PC)	1.05mm ±0.15mm	

Electrical Characteristics		
Resistance [at 25°C]	1.5kΩ	
Resistance Tolerance	±5%	
B value (Typ.) [25/50°C]	3060K	
B value (Typ.) [25/85°C]	3100K	
B value (Typ.) [25/100°C]	3113K	
B value Tolerance	±3%	
Max. Electric Power [at 25°C]	200mW	
Permissive Operating Current [at 25°C]	1.1mA	
Thermal Dissipation Constant [at 25°C]	2mW/°C 2mW/K	

Other	
Max. Operating Temperature	125°C
Soldering Method	Reflow
UL File No.	E250289
AEC-Q200	No
Packing	Punched (Paper)Taping [180mm Reel]
Package Quantity	2000pcs
Weight	0.0072g

[!] Images are for reference only and show exemplary products.

[!] This PDF document was created based on the data listed on the TDK Corporation website.

[!] All specifications are subject to change without notice.

NTCG203BH152JT1

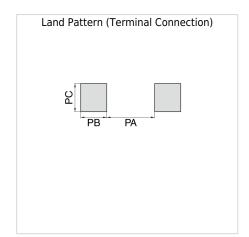








Associated Images



[!] Images are for reference only and show exemplary products. ! This PDF document was created based on the data listed on the TDK Corporation website.

[!] All specifications are subject to change without notice.