NEC/TOKIN

AUTOMOTIVE RELAYS

EQ1 SERIES

FEATURES

- Same pin-layout as conventional relay (MR301 Series)
- 70% less relay volume than conventional relay (MR301 Series)
- 80% less relay space than conventional relay (MR301 Series)
- 90% less relay height than conventional relay (MR301 Sereis)
- 60% less relay weight than conventional relay (MR301 Sereis)
- Contact switching current of 30A max.
- · Flux tight housing
- · Delivered in stick-tube for automatic insertion machine
- Washable type available

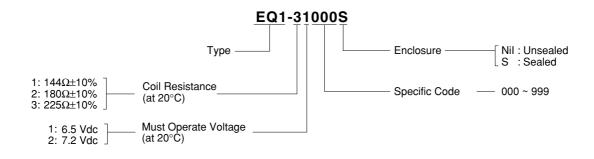
PART NUMBERS AND COIL RATINGS



At 20°C (68°F)

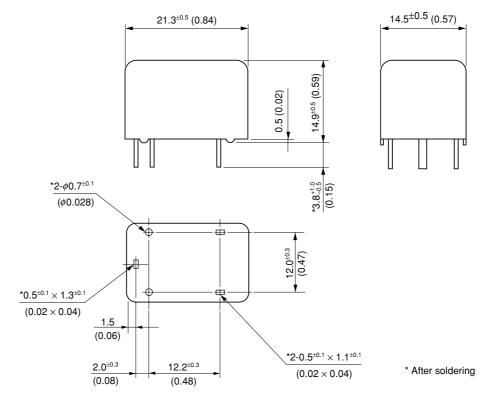
Part Number	Nominal	Coil	Nominal	Must Operate	Must Release	Nominal
	Voltage	Resistance	Current	Voltage	Voltage	Operate Power
	(Vdc)	(Ω±10%)	(mA)	(Vdc)	(Vdc)	(W)
EQ1-31000S	12	225	53.3	6.5	0.9	0.64
EQ1-11040S	12	144	83.3	6.5	0.6	1.00
EQ1-22111S	12	180	66.7	7.2	0.7	0.80
EQ1-11111S	12	144	83.3	6.5	0.6	1.00

PART NUMBER SYSTEM

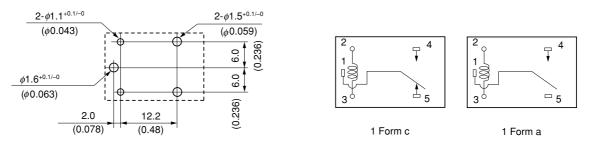




DIMENSIONS mm (inch)







SPECIFICATIONS

At 20°C (68°F)

Items		Specification					
		EQ1-31000S	EQ1-11040S	EQ1-11111S	EQ1-22111S		
Contact Form		1 form c		1 form a			
Contact Material		Silver oxide complex alloy					
Contact Resistance		5 m Ω typical (measured at 1 A) initial					
Contact Switching Voltage		16 Vdc max. 5 Vdc min.					
Contact Switching Current		30 A max. (at 16 Vdc)					
Contact Carrying Current		40 A (12 Vdc at 25°C)) 35 A (12 Vdc at 25°C)				
(2 minutes max.)		35 A (12 Vdc at 85°C)	30 A (12 Vdc at 85°C)				
Operate Time		3 ms typical (at nominal voltage) initial					
Release Time		4 ms typical (at nominal voltage. with diode) initial					
Nominal Operate Power		640 mW	1000 mW	800 mW			
Insulation Resistance		100 MΩ at 500 Vdc					
Breakdown Voltage		500 Vac min. for 1 minute					
Shock Resistance		98 m/s ² min. [misoperating]					
Vibration Resistance		10 to 300 Hz, 43 m/s ² min. [misoperating]					
Ambient Temperature		-40°C to +85°C (-4	0°F to +185°F) -40°C to +125°C		(-40°F to +257°F)		
Coil Temperature		70°C/W (contact carrying current 0 A)					
Life Expectancy	Mechanical	1×10^{6} operations					
Electrical		1×10^5 operations $1 \times$		1×10^5 operations	1×10^5 operations		
		(at 14 Vdc, motor load 20 A/3 A) (at 14 Vdc. Lamp			ad 120 W)		
Weight		Approx. 9 g					

No part of this document may be copied or reproduced in any form or by any means without the prior written consent of NEC/TOKIN Corporation. NEC/TOKIN Corporation assumes no resposibility for any errors which may appear in this document.

NEC/TOKIN Corporation does not assume any liability for infringement of patents, copyrights or other intellectual property rights of third parties by or arising from use of a device described herein or any other liability arising from use of such device. No license, either express, implied or otherwise, is granted under any patents, copyrights or other intellectual property rights of NEC /TOKIN Corporation or others.

While NEC/TOKIN Corporation has been making continuous effort to enhance the reliability of its electronic components, the possibility of defects cannot be eliminated entirely. To minimize risks of damage or injury to persons or property arising from a defect in an NEC/TOKIN electronic component, customers must incorporate sufficient safety measures in its design, such as redundancy,fire-containment, and anti-failure features. NEC/TOKIN devices are classified into the following three quality grades:

"Standard," "Special," and "Specific". The Specific quality grade applies only to devices developed based on a customer designated "quality assurance program" for a specific application. The recommended applications of a device depend on its quality grade, as indicated below. Customers must check the quality grade of each device before using it in a particular application.

- Standard: Computers, office equipment, communications equipment, test and measurement equipment, audio and visual equipment, home electronic appliances, machine tools, personal electronic equipment and industrial robots
- Special: Transportation equipment (automobiles, trains, ships, etc.), traffic control systems, anti-disaster systems, anti-crime systems, safety equipment and medical equipment (not specifically designed for life support)
- Specific: Aircrafts, aerospace equipment, submersible repeaters, nuclear reactor control systems, life support systems or medical equipment for life support, etc.

The quality grade of NEC/TOKIN devices is "Standard" unless otherwise specified in NEC/TOKIN's Data Sheets or Data Books. If customers intend to use NEC/TOKIN devices for applications other than those specified for Standard quality grade, they should contact an NEC/TOKIN sales representative in advance.

(Note)

- (1) "NEC/TOKIN" as used in this statement means NEC/TOKIN Corporation and also includes its majority-owned subsidiaries.
- (2) "NEC/TOKIN electronic component products" means any electronic component product developed or manufactured by or for NEC/TOKIN (as defined above).

DE0202

Mouser Electronics

Authorized Distributor

Click to View Pricing, Inventory, Delivery & Lifecycle Information:

NEC: EQ1-31000S EQ1-22111S EQ1-11111S