Specifications

Drawing No.	USY1P-H1-14464-00 1/6
Issued Date.	Dec,25,2014

Messrs: KED USA

Note: Part Number will be revised in case of specification change.

Note: I dit Namber will be revised in edec of opcomodition change.					
Product Type	Crystal Units with Thermistor				
Series	CT2016DB				
Frequency	19200kHz				
Customer Part Number	-				
Customer Specification Number	-				
KYOCERA Part Number	CT2016DB19200C0FLHA1				
Remarks Pb-Free, RoHS Compliant, MSL 1, GPS Quality					

Approval Signature	Approved Date	
	Department	
	Person in charge	

Seller

KYOCERA Crystal Device Corporation

(Sales Division)

6 Takeda Tobadono-cho, Fushimi-ku, Kyoto

612-8501 Japan

TEL. No. 075-604-3500

FAX. No. 075-604-3501

Manufacturer

KYOCERA Crystal Device Corporation

(Crystal Units Division)

5850, Higashine-Koh, Higashine-Shi, Yamagata

999-3701 Japan

TEL. No. 0237-43-5611

FAX. No. 0237-43-5615

Design Department	Quality Assurance	Approved by	Checked by	Issued by
KYOCERA Crystal Device Corporation Crystal Unit Application Engineering Section Crystal Units Division	S.ltoh	T.Soda	A.Muraoka	Y.Nozaki

Drawing No.	USY1P-H1-14464-00	2/6
-------------	-------------------	-----

Revision History

Rev.No.	Description of revision	Date	Approved by	Checked by	Issued by
1	First Edition	Dec,25,2014	T.Soda	A.Muraoka	Y.Nozaki

Drawing No.	USY1P-H1-14464-00	3/6
-------------	-------------------	-----

1. APPLICATION

This specification sheet is applied to Crystal Units with Thermistor "CT2016DB" for GPS Quality

2. KYOCERA PART NUMBER

CT2016DB19200C0FLHA1

3. RATINGS

Items	SYMB.	Rating	Unit	Remarks
Operating Temperature range	Topr	-30~+85	°C	
Storage Temperature range	Tstg	-40~+85	°C	

4. CHARACTERISTICS

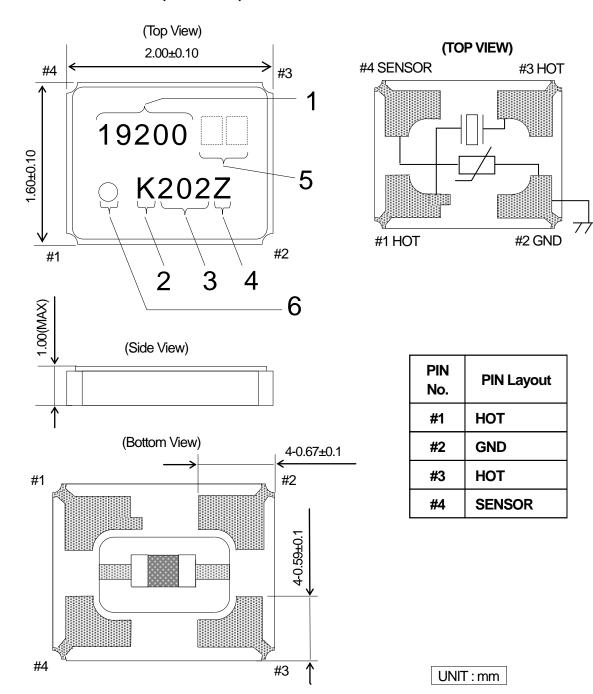
4-1 ELECTRICAL CHARACTERISTICS

Items	Electrical Specification					Test Condition	Remarks
	SYMB.	Min	Тур.	Max	Unit		
Mode of Vibration		F	undamer	ntal			
Nominal Frequency	F0		19.2		MHz		
Nominal Temperature	T _{NOM}		32		°C		*NOTE1
Load Capacitance	CL		7.0		pF		
Frequency Tolerance	dF	-10.0		+10.0		+25±3°C	
Frequency	dF⊤	-12.0		+12.0	nnm	-30~+85°C	
Temperature					ppm		
Characteristics							
Equivalent Series	ESR			80	Ω		
Resistance							
Drive Level	Pd	0.01		0.1	mW		
Insulation Resistance	IR	500			MΩ	100V(DC)	

4-2 ELECTRICAL CHARACTERISTICS (Thermistor)

Items		Elect	rical Speci	Remarks				
	SYMB.	Min	Тур.	Max	Unit			
Resistance			100k		Ω	25°C		
B-Constant			4250		K	25°C - 50°C		
Tolerance		-1.0		+1.0	%			

5. APPEARANCES, DIMENSION OUTLINE DIMENSION (not to scale)



MARKING

(1) Nominal Frequency

First 5digits of the frequency are indicated.

(2) Identification

[K] mark is KYOCERA Crystal Device Corporation.

(3) Date Code

LAST 1 DIGIT of YEAR and WEEK

(Ex) 2014,Jan,01→401

(4) Manufacturing Location

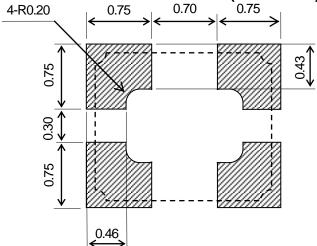
Y → Japan(Yamagata) Z → Japan(Shiga Yohkaichi)

(5) Option Code

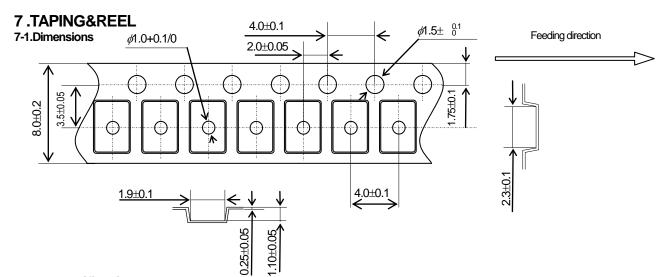
Alphabet & Number 2 digits or blank. (For T-Sensor)

(6) 1Pin mark

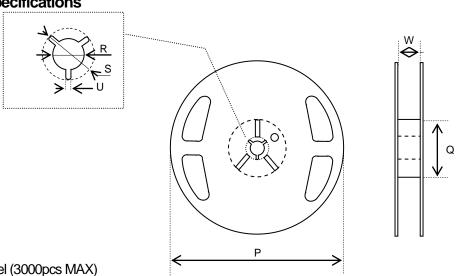




UNIT: mm







*ϕ*330 Reel (3000pcs MAX)

Symbol	Р	Q	R
Dimension	<i>ф</i> 330±2.0	<i>ф</i> 100±1.0	<i>ф</i> 13±0.2
Symbol	S	U	W
Dimension	<i>ф</i> 21±0.8	2.0±0.5	9.4±0.5

(Unit: mm)

Drawing No.	USY1P-H1-14464-00	6/6
-------------	-------------------	-----

8. Cautions for use

(1) Soldering upon mounting

There is a possibility to influence product characteristics when Solder paste or conductive glue comes in contact with product lid or surface.

(2) When using mounting machine

Please minimize the shock when using Mounting Machine to avoid any excess stress to the product.

(3) Conformity of a circuit

We strongly recommend to make sure that Negative resistance (Gain) of IC is designed to be 3 times the ESR (Equivalent Series Resistance) of Crystal unit.

9. Storage conditions

Please store product in below conditions, and use within 6months.

Temperature +18 to +30°C, and the humidity of 20 to 70 % in the packaging condition.