


Vishay Foil Resistors

Bulk Metal[®] Foil Technology 8 Pin Transistor Outline Hermetic Resistor Network



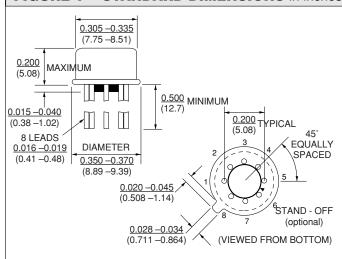
The eight pin TO-5 package with a 0.200" pin circle, is the most popular package for uncomplicated networks. This network can contain up to 9, V5X5 resistor chips.

Review data sheet "7 Technical Reasons to Specify Bulk Metal® Foil Resistor Networks."

ORDERING INFORMATION - 1413 PARTS

Networks are built to your requirements. Send your schematic and electrical requirements to the Applications Engineering Department. (See data sheet "Network Worksheet.") A unique part number will be assigned which defines all aspects of your network.

FIGURE 1 - STANDARD DIMENSIONS in inches (millimeters)



VISHAY MODEL NUMBER	CHIP CAPACITY	MAXIMUM POWER RATING (WATTS) @ +70°C
1413	V15X5 - 3 chips	0.4 Watt
	V5X5 - 9 chips	

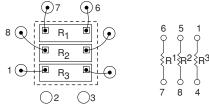
NOTE:

- These networks utilize Vishay Bulk Metal[®] Foil resistor chips V5X5 and V15X5 or VTF15X5 Thin Film chips.
- The V5X5 and V15X5 chips have maximum resistance values of 10K and 33K respectively in Bulk Metal[®] Foil and 500K in VTF15X5 Thin Film chips.
- The V5X5 and V15X5 chip(s) can be intermixed in a package.

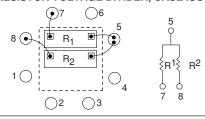
FIGURE 2 - SAMPLE CIRCUIT DESIGNS AND CHIP LAYOUTS

NOTE: Usable area is represented by the dotted lines— a square 0.150 Inches x 0.150 Inches. Illustrations not to scale. Chips shown undersize for clarity. Drawing view is from the top looking down into the package.

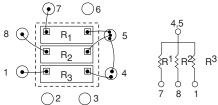
THREE RESISTORS, CASE ISOLATED



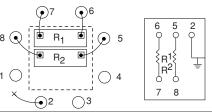
TWO RESISTOR VOLTAGE DIVIDER, CASE ISOLATED



THREE RESISTOR ARRAY, CASE ISOLATED



TWO RESISTORS, CASE GROUNDED



SALES

ISRAEL: foilsales.israel@vishay.com
FRANCE/SWITZERLAND/SOUTHERN EUROPE: foilsales.eusouth@vishay.com
AMERICAS: foilsales.usa@vishay.com
AMERICAS: foilsales.usa@vishay.com
AMERICAS: foilsales.usa@vishay.com
GERMANY/CZECH REPUBLIC/AUSTRIA: foilsales.eucentral@vishay.com



Vishay

Disclaimer

All product specifications and data are subject to change without notice.

Vishay Intertechnology, Inc., its affiliates, agents, and employees, and all persons acting on its or their behalf (collectively, "Vishay"), disclaim any and all liability for any errors, inaccuracies or incompleteness contained herein or in any other disclosure relating to any product.

Vishay disclaims any and all liability arising out of the use or application of any product described herein or of any information provided herein to the maximum extent permitted by law. The product specifications do not expand or otherwise modify Vishay's terms and conditions of purchase, including but not limited to the warranty expressed therein, which apply to these products.

No license, express or implied, by estoppel or otherwise, to any intellectual property rights is granted by this document or by any conduct of Vishay.

The products shown herein are not designed for use in medical, life-saving, or life-sustaining applications unless otherwise expressly indicated. Customers using or selling Vishay products not expressly indicated for use in such applications do so entirely at their own risk and agree to fully indemnify Vishay for any damages arising or resulting from such use or sale. Please contact authorized Vishay personnel to obtain written terms and conditions regarding products designed for such applications.

Product names and markings noted herein may be trademarks of their respective owners.

Revision: 18-Jul-08

Document Number: 91000 www.vishay.com